Cookbook for Harpeth High School

Created by HPS Menu Planner

Table of Contents

Cereal
Donuts
Muffin
Biscuit
Breakfast Pizza
Yogurt
Frudel
Pop-Tart
Ketchup
Mustard
Tso's Smackers
Teriyaki Chicken
4-Roasted Cauliflower
4-Roasted Green Beans
Chicken Alfredo Sauce
Spaghetti Sauce with Meatballs
1-Side Salad
1-Broccoli & Cheese
Chicken Fajita
2-Refried Beans
3-Corn, Commodity
Jamwich Box

Chicken Smacker Wrap Box

Turkey and Cheese Sub Box

Ham & Cheese Sub

Chef Salad Box - Ham

Chef Salad Box - Turkey

Chef Salad Box - Ceasar

Chef Salad Box - Smackers

Juice Variety

Stuffed Crust Pizza

Hamburger

Cheese Burger

F- Fruit Variety

Taco Walking HS

Cereal

NO IMAGE

Servings:	10.00	Category:	Grain
Serving Size:	1.00 Bowl	HACCP Process:	No Cook
Meal Type:	Breakfast		

Ingredients

Description	Measurement	Prep Instructions	DistPart #
CEREAL CHEERIOS HNYNUT BWL 96CT GENM	1 Each	READY_TO_EAT Ready to eat dry cereal in a portable, easy- to-serve bowl.	509396
CEREAL COCOA PUFFS WGRAIN R/S 96CT	1 Each	READY_TO_EAT Ready to eat dry cereal in a portable, easy- to-serve bowl.	270401
CEREAL REESES PUFFS WGRAIN 96CT GENM	1 Package	READY_TO_EAT Ready to eat dry cereal in a portable, easy- to-serve bowl.	264761
CEREAL CINN TOAST R/S BWL 96CT GENM	1 Each	READY_TO_EAT Ready to eat dry cereal in a portable, easy- to-serve bowl.	365790
CEREAL TRIX R/S WGRAIN BWL 96CT GENM	1 Package	READY_TO_EAT Ready to eat dry cereal in a portable, easy- to-serve bowl.	265782
CEREAL LUCKY CHARMS WGRAIN BWL 96CT	1 Package	READY_TO_EAT Ready to eat dry cereal in a portable, easy- to-serve bowl.	265811
CEREAL FRSTD MINI WHE BWL 96CT KELL	1 Each		662186
CEREAL FROOT LOOPS R/S BWL 96- 1Z KELL	1 Each		283620
CEREAL FRSTD FLKS R/S BWL 96CT KELL	1 Each		388190

Description

Measurement

Prep Instructions

DistPart #

CEREAL GLDN GRAHAMS BWL 96CT GENM

1 Each

READY_TO_EAT Ready to eat dry cereal in a portable, easyto-serve bowl.

509434

Preparation Instructions

No Preparation Instructions available.

SLE Components

Amount Per Serving	
Meat	0.00
Grain	1.00
Fruit	0.00
GreenVeg	0.00
RedVeg	0.00
OtherVeg	0.00
Legumes	0.00
Starch	0.00

Nutrition Facts

Sodium

Fiber

Sugar Protein

Vitamin A

Calcium

Carbohydrates

Servings Per Recipe: 1	0.00
Serving Size: 1.00 Bow	/l
Amount Per Serving	
Calories	108.00
Fat	1.35g
SaturatedFat	0.15g
Trans Fat	0.00g
Cholesterol	0.00mg

420.00IU

76.00mg

146.00mg

23.30g

2.00g 7.80g

1.80g


Iron

Vitamin C

6.84mg

4.68mg

Donuts



Servings:	2.00	Category:	Entree
Serving Size:	1.00	HACCP Process:	No Cook
Meal Type:	Breakfast		

Ingredients

Description	Measurement	Prep Instructions	DistPart #
DONUT PWDRD MINI IW 72-3Z GOODYMN	1 Package		738201
DONUT CHOC MINI IW 72-3.3Z GOODYMN	1 Package		738181

Preparation Instructions

No Preparation Instructions available.

SLE Components


Amount Per Serving	
Meat	0.00
Grain	2.00
Fruit	0.00
GreenVeg	0.00
RedVeg	0.00
OtherVeg	0.00
Legumes	0.00
Starch	0.00

Nutrition Facts

295.00
13.00g
5.00g
0.00g
0.00mg
250.00mg
41.00g
2.00g
20.00g
4.50g
Vitamin C 0.00mg

Calcium	50.00mg	Iron	1.26mg

Muffin



Servings:	3.00	Category:	Grain
Serving Size:	1.00	HACCP Process:	No Cook
Meal Type:	Breakfast		

Ingredients

Description	Measurement	Prep Instructions	DistPart #
MUFFIN BLUEBERRY WGRAIN IW 48-2Z SL	1 Each		262370
MUFFIN DBL CHOC WGRAIN IW 48-2Z SL	1 Each		262343
MUFFIN BANANA WGRAIN IW 48-2Z CP	1 Each		262362

Preparation Instructions


No Preparation Instructions available.

Amount Per Serving	
Meat	0.00
Grain	1.00
Fruit	0.00
GreenVeg	0.00
RedVeg	0.00
OtherVeg	0.00
Legumes	0.00
Starch	0.00

Nutrition Facts Servings Per Recipe: 3.00 Serving Size: 1.00		
Amount Per Serving		
Calories	190.00	
Fat	7.00g	
SaturatedFat	1.33g	
Trans Fat	0.07g	
Cholesterol	10.00mg	
Sodium	116.67mg	
Carbohydrates	29.33g	
Fiber	1.33g	
Sugar	15.00g	
Protein	2.33g	
Vitamin A 4.80IU	Vitamin C	0.02mg

Calcium	11.10mg	Iron	0.98mg

Biscuit



Servings:	1.00	Category:	Entree
Serving Size:	1.00	HACCP Process:	Same Day Service
Meal Type:	Breakfast		

Ingredier	nts		
Description	Measurement	Prep Instructions	DistPart #
DOUGH BISCUIT WGRAIN 216-2.1Z RICH	1 Each	BAKE 1. KEEP PRODUCT FROZEN AT 0 F TO -10 F UNTIL READY TO USE. 2. PAN FROZEN DOUGH ON PAPER LINED SHEET PAN. FULL SHEET PAN: INDIVIDUAL - 8 X 5; CLUSTERED - HONEYCOMB OF 51. HALF SHEET PAN: INDIVIDUAL - 5 X 4; CLUSTERED - HONEYCOMB OF 21. * LEAVE ABOUT 1 4" SPACE BETWEEN THE BISCUITS WHEN CLUSTERED 3. BAKE UNTIL GOLDEN BROWN. CONVENTIONAL OVEN: 375 F - 12 TO 16 MINUTES. CONVECTION OVEN: 325 F - 8 TO 12 MINUTES FOR INDIVIDUAL PANNED AND 12 TO 16 MINUTES FOR CLUSTERED. BAKE TIMES WILL VARY DUE TO OVENS. ADJUST TIMES ACCORDINGLY.	237390

Preparation Instructions

PAN FROZEN PRODUCT ON PAPER-LINED SHEET PAN. BAKE UNTIL GOLDEN BROWN. BAKE AT 375*F FOR 10-14 MINUTES OR CONVECTION AT 325*F FOR 12-16 MINUTES. BAKE TIME WILL VARY. ADJUST TIMES ACCORDINGLY.

SLE	Co	mp	0	nents
-	_	-	-	

Amount Per Serving	
Meat	0.00
Grain	2.00
Fruit	0.00
GreenVeg	0.00
RedVeg	0.00
OtherVeg	0.00

Legumes	0.00
Starch	0.00

Nutrition Facts

Servings Per Recipe: 1.00 Serving Size: 1.00

Amount Per	r Serving		
Calories		170.00	
Fat		8.00g	
SaturatedFa	at	4.50g	
Trans Fat		0.00g	
Cholesterol		0.00mg	
Sodium		380.00mg	
Carbohydra	ites	22.00g	
Fiber		3.00g	
Sugar		2.00g	
Protein		4.00g	
Vitamin A	0.00IU	Vitamin C	0.00mg
Calcium	40.00mg	Iron	1.08mg

Breakfast Pizza

NO IMAGE

Servings:	2.00	Category:	Entree
Serving Size:	1.00	HACCP Process:	Same Day Service
Meal Type:	Breakfast		

Ingredients

Description	Measurement	Prep Instructions	DistPart #
PIZZA BKFST EGG&BCN WGRAIN 128-2.95Z	1 Each	BAKE COOKING INSTRUCTIONS. COOK BEFORE SERVING. FOR FOOD SAFETY AND QUALITY, COOK TO AN INTERNAL TEMPERATURE OF 165°F BEFORE SERVING. Place frozen pizzas in prepared 18"x26"x1 2" pans. CONVECTION OVEN: 350°F for 15 to 17 minutes. CONVENTIONAL OVEN: 425°F for 25 to 27 minutes. Rotate pan one half turn halfway through bake time to prevent cheese from burning. NOTE: Due to variances in oven regulators, cooking time and temperature may require adjustments. Refrigerate or discard any unused portion.	503660
PIZZA BFAST SAUS 2X6 WGRAIN 192CT MAX	1 Each	NOTE: OVENS WILL VARY SO PLEASE ADJUST TIME AND TEMPERATURE ACCORDINGLY. REFRIGERATE OR DISCARD ANY UNUSED PORTION. CONVECTION OVEN: BAKE AT 375*F FOR 11 TO 13 MINUTES OR UNTIL INTERNAL TEMPERATURE REACHES A MINIMUM OF 165*F. CONVENTIONAL OVEN: BAKE AT 425*F FOR 12 TO 16 MINUTES OR UNTIL INTERNAL TEMPERATURE REACHES A MINIMUM OF 165*F	340351

Preparation Instructions

No Preparation Instructions available.

SLE Components Amount Per Serving	
Meat	1.00
Grain	1.25
Fruit	0.00

0.00
0.00
0.00
0.00
0.00

Nutrition Facts

Servings Per Recipe: 2.00 Serving Size: 1.00

Amount Pe	r Serving		
Calories		185.00	
Fat		7.50g	
SaturatedFa	at	2.75g	
Trans Fat		0.00g	
Cholestero	l	32.50mg	
Sodium		390.00mg	
Carbohydra	ates	21.00g	
Fiber		2.00g	
Sugar		3.50g	
Protein		9.00g	
Vitamin A	0.00IU	Vitamin C	0.00mg
Calcium	142.50mg	Iron	1.22mg

Yogurt

NO IMAGE

Servings:	3.00	Category:	Entree
Serving Size:	1.00	HACCP Process:	No Cook
Meal Type:	Breakfast		

Ingredients

Description	Measurement	Prep Instructions	DistPart #
YOGURT CHERRY TRPL L/F 48-4Z TRIX	1 Each	READY_TO_EAT Ready to eat single serving	186911
YOGURT RASPB RNBW L/F 48-4Z TRIX	1 Each	READY_TO_EAT Ready to eat single serving	551770
YOGURT STRAWB BAN BASH L/F 48-4Z TRIX	1 Each	READY_TO_EAT Ready to eat single serving	551760

Preparation Instructions

No Preparation Instructions available.

Amount Per Serving	
Meat	1.00
Grain	0.00
Fruit	0.00
GreenVeg	0.00
RedVeg	0.00
OtherVeg	0.00
Legumes	0.00
Starch	0.00

Nutrition Facts Servings Per Recipe: 3.00 Serving Size: 1.00	
Amount Per Serving	
Calories	80.00
Fat	0.50g
SaturatedFat	0.00g
Trans Fat	0.00g
Cholesterol	5.00mg
Sodium	60.00mg
Carbohydrates	15.00g
Fiber	0.00g
Sugar	9.00g

Protein		4.00g	
Vitamin A	0.00IU	Vitamin C	0.00mg
Calcium	100.00mg	Iron	0.00mg

Frudel

NO IMAGE

Servings:	2.00	Category:	Entree
Serving Size:	1.00	HACCP Process:	No Cook
Meal Type:	Breakfast		

Ingredients

Description	Measurement	Prep Instructions	DistPart #
PASTRY APPL FILLD IW 72-2.29Z FRUDEL	1 Each	BAKE Heat & Serve. Heat frozen Frudel in ovenable pouch by placing flat on baking sheets. Convection oven: Preheat to 350 degrees and heat pouches for 7-9 minutes. Conventional oven: Preheat oven to 350 degrees and heat pouches for 11-13 minutes	838340
PASTRY CHRY FILLD IW 72-2.29Z FRUDEL	1 Each	BAKE Heat & Serve. Heat frozen Frudel in ovenable pouch by placing flat on baking sheets. Convection oven: Preheat to 350 degrees and heat pouches for 7-9 minutes. Conventional oven: Preheat oven to 350 degrees and heat pouches for 11-13 minutes	838350

Preparation Instructions

No Preparation Instructions available.

Amount Per Serving	
Meat	0.00
Grain	2.00
Fruit	0.00
GreenVeg	0.00
RedVeg	0.00
OtherVeg	0.00
Legumes	0.00
Starch	0.00

Nutrition Facts Servings Per Recipe: 2.00 Serving Size: 1.00	
Amount Per Serving	
Calories	210.00
Fat	6.00g
SaturatedFat	1.00g
Trans Fat	0.00g
Cholesterol	0.00mg
Sodium	260.00mg
Carbohydrates	36.50g

Fiber		2.00g	
Sugar		11.00g	
Protein		5.00g	
Vitamin A	0.00IU	Vitamin C	0.00mg
Calcium	0.00mg	Iron	1.08mg

Pop-Tart

NO IMAGE

Servings:	4.00	Category:	Entree
Serving Size:	1.00	HACCP Process:	No Cook
Meal Type:	Breakfast		

Ingredients

Description	Measurement	Prep Instructions	DistPart #
PASTRY POP-TART WGRAIN CINN 120-1CT	1 Piece		695880
PASTRY POP-TART WGRAIN BLUEB 120- 1CT	1 Each		865131
PASTRY POP-TART WGRAIN STRAWB 120- 1CT	1 Piece		695890
PASTRY POP-TART WGRAIN FUDG 120-1CT	1 Each		452062

Preparation Instructions


No Preparation Instructions available.

Amount Per Serving	
Meat	0.00
Grain	1.13
Fruit	0.00
GreenVeg	0.00
RedVeg	0.00
OtherVeg	0.00
Legumes	0.00
Starch	0.00

Nutrition Facts Servings Per Recipe: 4.00 Serving Size: 1.00	
Amount Per Serving	
Calories	185.00
Fat	2.75g
SaturatedFat	1.00g
Trans Fat	0.00g
Cholesterol	0.00mg
Sodium	190.00mg
Carbohydrates	38.00g
Fiber	3.00g

Protein		2.25g	
Vitamin A	500.00IU	Vitamin C	0.00mg
Calcium	100.00mg	Iron	1.80mg

Ketchup



Servings:	1.00	Category:	Condiments or Other
Serving Size:	1.00	HACCP Process:	No Cook
Meal Type:	Breakfast		

Ingredients

Description	Measurement	Prep Instructions	DistPart #
KETCHUP PKT LO SOD 1000-9GM HNZ	1 Tablespoon		603842

Preparation Instructions

No Preparation Instructions available.


SLE Components

Amount Per Serving	
Meat	0.00
Grain	0.00
Fruit	0.00
GreenVeg	0.00
RedVeg	0.00
OtherVeg	0.00
Legumes	0.00
Starch	0.00

Nutrition Facts

Servings Per Recipe: 1.00 Serving Size: 1.00					
Amount Per	Serving				
Calories		10.00			
Fat		0.00g			
SaturatedFat		0.00g	0.00g		
Trans Fat		0.00g			
Cholesterol		0.00mg	0.00mg		
Sodium		25.00mg	25.00mg		
Carbohydrates		3.00g	3.00g		
Fiber		0.00g	0.00g		
Sugar		2.00g	2.00g		
Protein		0.00g			
Vitamin A	0.00IU	Vitamin C	0.00mg		
Calcium	0.00mg	Iron	0.00mg		

Mustard



Servings:	1.00	Category:	Condiments or Other
Serving Size:	1.00	HACCP Process:	No Cook
Meal Type:	Breakfast		

Ingredients

Description	Measurement	Prep Instructions	DistPart #
MUSTARD PKT 1000-1/5Z HNZ	1 Teaspoon		302112

Calcium

Preparation Instructions

No Preparation Instructions available.

SLE Components

Amount Per Serving	
Meat	0.00
Grain	0.00
Fruit	0.00
GreenVeg	0.00
RedVeg	0.00
OtherVeg	0.00
Legumes	0.00
Starch	0.00

Nutrition Facts Servings Per Recipe: 1.00 Serving Size: 1.00 **Amount Per Serving** Calories 0.00 0.00g Fat **SaturatedFat** 0.00g **Trans Fat** 0.00g Cholesterol 0.00mg 70.00mg Sodium Carbohydrates 1.00g Fiber 0.00g 0.00g Sugar Protein 0.00g Vitamin A 0.00IU Vitamin C 0.00mg

Iron

0.00mg

0.00mg

Tso's Smackers

NO IMAGE

Servings:	108.00	Category:	Entree
Serving Size:	10.00 Piece	HACCP Process:	Same Day Service
Meal Type:	Lunch		

Ingredients

Description	Measurement	Prep Instructions	DistPart #
Chicken Smackers	1 Package	Conventional Oven for 10-12 minutes at 350 degrees. Convection Oven for 6-8 minutes at 350 degrees.	
SAUCE GEN TSO 45GAL ASIAN	1 Gallon	Heat Sauce	802850

Preparation Instructions

Place chicken on metal sheet pan with liner and cook on 350 until temp reaches 165 degrees. Heat sauce then mix (1) 5 pound bottle of sauce to 3 bags of chicken in pan.

Protein

SLE Components

Amount Per Serving		
Meat	2.00	
Grain	1.00	
Fruit	0.00	
GreenVeg	0.00	
RedVeg	0.00	
OtherVeg	0.00	
Legumes	0.00	
Starch	0.00	

Nutrition Facts	
Servings Per Recipe: 108.0	0
Serving Size: 10.00 Piece	
Amount Per Serving	
Calories	350.70
Fat	12.94g
SaturatedFat	2.99g
Trans Fat	0.00g
Cholesterol	59.74mg
Sodium	989.99mg
Carbohydrates	38.86g
Fiber	2.99g
Sugar	16.58g

17.92g

Vitamin A	167.26IU	Vitamin C	1.00mg
Calcium	16.93mg	Iron	1.99mg

Teriyaki Chicken

NO IMAGE

Servings:	80.00	Category:	Entree
Serving Size:	2.00 Ounce	HACCP Process:	Same Day Service
Meal Type:	Lunch		

Ingredients

Description	Measurement	Prep Instructions	DistPart #
Diced Chicken	10 Pound		
SAUCE TERYK MRND LO SOD 65GAL KIKK	1 Gallon		176721

Preparation Instructions

Bake chicken in a 350 degree oven until the internal temperature reaches 165 degrees. Heat sauce separately. Mix (1) gallon bottle of teriyaki sauce to 10 pounds of chicken.

CCP: Hold at 140 degrees or higher for service.

Amount Per Serving		
Meat	2.00	
Grain	0.00	
Fruit	0.00	
GreenVeg	0.00	
RedVeg	0.00	
OtherVeg	0.00	
Legumes	0.00	
Starch	0.00	

Nutrition	Facts
Servings Per	Recipe: 80.00

Serving Size: 2.00 Ounce		
Amount Per Serving		
Calories	119.95	
Fat	2.00g	
SaturatedFat	0.00g	
Trans Fat	0.00g	
Cholesterol	42.00mg	
Sodium	1079.02mg	
Carbohydrates	9.59g	
Fiber	0.00g	
Sugar	9.59g	
Protein	15.20g	

Vitamin A	0.00IU	Vitamin C	0.00mg
Calcium	0.00mg	Iron	0.00mg
	¥		¥

4-Roasted Cauliflower

NO IMAGE

Servings:	128.00	Category:	Entree
Serving Size:	0.50 Cup	HACCP Process:	Same Day Service
Meal Type:	Lunch		

Ingredients

Description	Measurement	Prep Instructions	DistPart #
CAULIFLOWER 6-4 GFS	4 Pound	Break large florets into bite sized pieces.	610882
SPICE GARLIC POWDER 21Z TRDE	2 Tablespoon	mix seasonings in a bowl.	224839
Black Pepper	1 1/2 Teaspoon		24108
CHEESE PARM GRTD 12-1 PG	2/3 Cup		164259
Vegetable Oil	3 Tablespoon		100441comm

Preparation Instructions

Heat oven to 400 degrees. Prepare sheet pan by placing a pan liner on the pan and spraying it with pan release.

Place cauliflower florets in a large bowl and drizzle vegetable oil over the top. Toss to coat evenly.

Sprinkle seasoning mix over cauliflower and toss to combine.

Lay cauliflower in a single layer on the sheet pan and cook for approximately 15 minutes until edges are golden. (CCP: Heat to 135 degrees or higher).

Put in a 4" hotel pan for service.

Use a #8 scoop for 1/2 cup portions.

SLE Components Amount Per Serving	
Meat	0.00
Grain	0.00

0.00
0.00
0.00
0.50
0.00
0.00

Nutrition Facts

Servings Per Recipe: 128.00 Serving Size: 0.50 Cup

Amount Per	Serving		
Calories		44.47	
Fat		0.49g	
SaturatedFa	at	0.13g	
Trans Fat		0.00g	
Cholesterol		0.42mg	
Sodium		45.85mg	
Carbohydrates		8.00g	
Fiber		4.00g	
Sugar		4.00g	
Protein		4.17g	
Vitamin A	8.38IU	Vitamin C	0.00mg
Calcium	9.02mg	Iron	0.00mg

4-Roasted Green Beans

NO IMAGE

Servings:	128.00	Category:	Entree
Serving Size:	0.50 Cup	HACCP Process:	Same Day Service
Meal Type:	Lunch		

Ingredients

Description	Measurement	Prep Instructions	DistPart #
BEAN GREEN WHL 6-4 GFS	4 Pound		610851
SPICE GARLIC POWDER 21Z TRDE	2 Tablespoon	mix seasonings in a bowl.	224839
Black Pepper	1 1/2 Teaspoon		24108
CHEESE PARM GRTD 12-1 PG	2/3 Cup		164259
Vegetable Oil	3 Tablespoon		100441comm

Preparation Instructions

Heat oven to 400 degrees. Prepare sheet pan by placing a pan liner on the pan and spraying it with pan release. Place green beans in a large bowl and drizzle vegetable oil over the top. Toss to coat evenly.

Sprinkle seasoning mix over green beans and toss to combine.

Lay green beans in a single layer on the sheet pan and cook for approximately 15 minutes. (CCP: Heat to 135 degrees or higher).

Put in a 4" hotel pan for service.

Use a #8 scoop for 1/2 cup portions.

SLE Components Amount Per Serving		
Meat	0.00	
Grain	0.00	
Fruit	0.00	

0.00
0.00
0.50
0.00
0.00

Nutrition Facts

Servings Per Recipe: 128.00 Serving Size: 0.50 Cup

Amount Pe	r Serving		
Calories		71.13	
Fat		0.49g	
SaturatedFa	at	0.13g	
Trans Fat		0.00g	
Cholestero	l	0.42mg	
Sodium		5.86mg	
Carbohydrates		13.33g	
Fiber		8.00g	
Sugar		2.67g	
Protein		2.83g	
Vitamin A	8.38IU	Vitamin C	0.00mg
Calcium	100.99mg	Iron	1.60mg

Chicken Alfredo Sauce

NO IMAGE

Servings:	80.00	Category:	Entree
Serving Size:	2.00 Ounce	HACCP Process:	Same Day Service
Meal Type:	Lunch		

Ingredients

Description	Measurement	Prep Instructions	DistPart #
Diced Chicken	10 Pound	Heat to 165 degrees.	
SAUCE ALFREDO PARMIGIANA 4-5 STOUF	80 Ounce	Product may be thawed under refrigeration. Heat sauce. Check doneness using a thermometer. Product must be cooked to 160 degrees. **Do not refreeze.**	228011

Preparation Instructions

Combine cooked chicken with heated sauce in a hotel pan. CCP: Hold at 140 degrees or higher for service. Serve with a #10 scoop.

SLE Components

Amount Per Serving	
Meat	2.00
Grain	0.00
Fruit	0.00
GreenVeg	0.00
RedVeg	0.00
OtherVeg	0.00
Legumes	0.00
Starch	0.00

Nutrition Facts Servings Per Recipe: 80.00 Serving Size: 2.00 Ounce

Amount Per Serving	
Calories	124.50
Fat	6.25g
SaturatedFat	0.88g
Trans Fat	0.00g
Cholesterol	44.50mg
Sodium	193.50mg
Carbohydrates	2.00g
Fiber	0.00g
Sugar	1.00g

Protein		13.25g	
Vitamin A	0.00IU	Vitamin C	0.00mg
Calcium	37.50mg	Iron	0.00mg

Spaghetti Sauce with Meatballs

NO IMAGE

Servings:	50.00	Category:	Entree
Serving Size:	4.00 Ounce	HACCP Process:	Same Day Service
Meal Type:	Lunch		

Ingredients

Description	Measurement	Prep Instructions	DistPart #
ONION DEHY CHPD 15 P/L	1 Cup		263036
SPICE GARLIC POWDER 21Z TRDE	2 Tablespoon		224839
Black Pepper	1 1/2 Teaspoon		24108
Diced Tomatoes cnd	1 #10 CAN		100329
Tomato Sauce cnd	1 #10 CAN		100334
Tap Water for Recipes	2 Quart		000001WTR
SPICE GARLIC SALT NO MSG 37Z TRDE	1 Tablespoon		224847
SPICE PARSLEY FLAKES 11Z TRDE	1/4 Cup		513989
SPICE BASIL GRND 12Z TRDE	2 Tablespoon		513636
SPICE OREGANO GRND 12Z TRDE	2 Tablespoon		513725
SPICE MARJORAM LEAF 3.5Z TRDE	1 Tablespoon		513709
SPICE THYME LEAF 6Z TRDE	1 1/2 Teaspoon		513814
Pork Meatballs	2 Package	add frozen meatballs to sauce cover pan and heat.	

Preparation Instructions

Spray the bottom of the skillet well with pan spray. Add all ingredients and simmer for about 45 minutes. CCP: Heat to 145 degrees or higher for 15 seconds CCP: Hold for hot service at 140 degrees or higher.

Portion sauce with a #8(4 oz) scoop plus add 5 meatballs with tongs for 2 oz of meat and 1/2 cup vegetable.

SLE Components

Amount Per Serving			
Meat	2.00		
Grain	0.00		
Fruit	0.00		
GreenVeg	0.00		
RedVeg	0.52		
OtherVeg	0.00		
Legumes	0.00		
Starch	0.00		

Nutrition Facts

Servings Per Recipe: 50.00 Serving Size: 4.00 Ounce

Amount Per	r Serving		
Calories		69.35	
Fat		2.25g	
SaturatedFa	at	0.81g	
Trans Fat		0.00g	
Cholesterol		8.06mg	
Sodium		267.45mg	
Carbohydra	ites	8.29g	
Fiber		1.90g	
Sugar		3.93g	
Protein		3.83g	
Vitamin A	6.27IU	Vitamin C	0.22mg
Calcium	9.35mg	Iron	0.25mg

1-Side Salad

NO IMAGE

Servings:	1.00	Category:	Vegetable
Serving Size:	1.00 Cup	HACCP Process:	No Cook
Meal Type:	Lunch		

Ingredients

Description	Measurement	Prep Instructions	DistPart #
Romaine, Chopped	1 Cup	BAKE	15D44
Shredded Cheddar	1 Tablespoon		
TOMATO CHERRY 11 MRKN	3 Each		569551

Preparation Instructions

No Preparation Instructions available.

Amount Per Serving	
Meat	1.00
Grain	0.00
Fruit	0.00
GreenVeg	0.50
RedVeg	0.25
OtherVeg	0.00
Legumes	0.00
Starch	0.00

Nutrition Facts Servings Per Recipe: 1.00 Serving Size: 1.00 Cup		
Amount Per Serving		
Calories	108.10	
Fat	6.10g	
SaturatedFat	3.52g	
Trans Fat	0.00g	
Cholesterol	20.00mg	
Sodium	206.25mg	
Carbohydrates	4.25g	
Fiber	0.55g	
Sugar	1.25g	
Protein	8.40g	
Vitamin A 374.70IU	Vitamin C	6.16mg

Calcium	19.50mg	Iron	0.12mg

1-Broccoli & Cheese

NO IMAGE

Servings:	164.00	Category:	Vegetable
Serving Size:	0.50 Cup	HACCP Process:	Same Day Service
Meal Type:	Lunch		

Ingredients

Description	Measurement	Prep Instructions	DistPart #
Broccoli, No salt added, Frozen	30 Pound		110473
BUTTER SUB 24-4Z BTRBUDS	1 Package		209810
CHEESE, AMERICAN BLENDED, YELLOW, SKIM, SLICED	5 Pound		100036

Preparation Instructions

Divide frozen broccoli into 3-4 inch deep pans with holes. Use only enough broccoli to cover the bottom of the pan. DO NOT LAYER MORE.

Sprinkle in butter buds.

Sit the pans of broccoli into a 4 inch deep serving pan, put a lid on it.

Steam for 10-15 min or until broccoli is bright green. ****CAUTION: DO NOT OVER COOK.****

(If no steamer, place water in the bottom of the pan prior to baking at 350).

When done pour broccoli out of the pans with holes and pour into clean 4 inch deep serving pans and layer the cheese on top.

CCP: Heat to 135 degrees or higher for at least 15 seconds.

CCP: Hold at 135 degrees or higher for service.

Amount Per Serving		
Meat	0.49	
Grain	0.00	
Fruit	0.00	

0.50
0.00
0.00
0.00
0.00

Servings Per Recipe: 164.00 Serving Size: 0.50 Cup

Amount Per	Serving		
Calories		69.12	
Fat		2.44g	
SaturatedFa	at	1.46g	
Trans Fat		0.00g	
Cholesterol		7.32mg	
Sodium		57.26mg	
Carbohydra	tes	7.15g	
Fiber		3.00g	
Sugar		1.98g	
Protein		5.93g	
Vitamin A	0.00IU	Vitamin C	0.00mg
Calcium	0.00mg	Iron	0.00mg

Chicken Fajita

NO IMAGE

Servings:	40.00	Category:	Entree
Serving Size:	2.00 Ounce	HACCP Process:	Same Day Service
Meal Type:	Lunch		

Ingredients

Description	Measurement	Prep Instructions	DistPart #
Chicken, diced, cooked, frozen	1 Package		100101
SEASONING FAJITA MIX 6-8.9Z LAWR	1/2 Package		518298
Tap Water for Recipes	1 Cup		000001WTR

Preparation Instructions

Put a 5# bag of diced chicken into a 6 inch deep half pan (with holes if not using a steamer). Place in steamer (or pan with a little water) and cook uncovered for 15 min.

Take out and stir in 1/2 pack of the fajita mix. Return to steam for 10 min. (If not using a steamer, you may need additional water in the bottom pan at this point).

Note: If the meat is too dry, add some additional water.

CCP: Heat to 165 degrees or higher.

CCP: Hold at 140 or higher for service.

Serve in 2 oz portions.

SLE Components Amount Per Serving	
Meat	2.00
Grain	0.00
Fruit	0.00
GreenVeg	0.00
RedVeg	0.00

0.00
0.00
0.00

Servings Per Recipe: 40.00 Serving Size: 2.00 Ounce

Amount Per	Serving		
Calories		81.45	
Fat		2.00g	
SaturatedFa	nt	0.00g	
Trans Fat		0.00g	
Cholesterol		42.00mg	
Sodium		314.32mg	
Carbohydra	tes	1.89g	
Fiber		0.00g	
Sugar		0.63g	
Protein		12.00g	
Vitamin A	0.00IU	Vitamin C	0.00mg
Calcium	0.00mg	Iron	0.00mg

2-Refried Beans

NO IMAGE

Servings:	17.00	Category:	Vegetable
Serving Size:	5.30 Ounce	HACCP Process:	Same Day Service
Meal Type:	Lunch		

Ingredients

Description	Measurement	Prep Instructions	DistPart #
SAUCE CHS WHT QUESO 4-5 BIB JTM	3 Сир		701201
BEAN REFRIED VEGTAR LO SOD 6-26.25Z	1 Package		668341

Preparation Instructions

RECONSTITUTE

1: Pour 1 gallon (1.9L) boiling water into 4" deep half-steamtable pan.

- 2: Quickly pour full pouch of beans into water and cover.
- 3: Allow beans to sit for 25 minutes on steamtable.

4: Heat cheese from frozen or thawed state in steamer or boiling water to 160 degrees and pour on top of beans. (Serve the rest of the bag of cheese as an additional option for that day).

SLE Components

Amount Per Serving	
Meat	0.00
Grain	0.00
Fruit	0.00
GreenVeg	0.00
RedVeg	0.00
OtherVeg	0.00
Legumes	0.51
Starch	0.00

Nutrition Facts

Servings Per Recipe: 17.00 Serving Size: 5.30 Ounce

Amount Per Serving	
Calories	240.50
Fat	5.99g
SaturatedFat	3.60g
Trans Fat	0.20g
Cholesterol	15.32mg
Sodium	469.11mg
Carbohydrates	31.10g

Fiber		10.16g	
Sugar		1.33g	
Protein		13.82g	
Vitamin A	0.00IU	Vitamin C	0.89mg
Calcium	164.54mg	Iron	2.46mg

3-Corn, Commodity

NO IMAGE

Servings:	165.00	Category:	Vegetable
Serving Size:	0.50 Cup	HACCP Process:	Same Day Service
Meal Type:	Lunch		

Ingredients

Description	Measurement	Prep Instructions	DistPart #
Corn fzn	30 Pound		100348
BUTTER SUB 24-4Z BTRBUDS	1/2 Package		209810

Preparation Instructions

Spray pan with food release spray.

Mix butter buds according to package.

Pour butter buds over the pans of corn.

Cook until corn reaches a temperature of 140 or higher. (It shouldn't take more than 8-10 minutes).

Place one pan on the serving line. Cover any additional pans and place in the warmer.

CCP: Hold at 140 degrees or higher.

SLE Components

Amount Per Serving	
Meat	0.00
Grain	0.00
Fruit	0.00
GreenVeg	0.00
RedVeg	0.00
OtherVeg	0.00
Legumes	0.00
Starch	0.50

Nutrition Facts

Servings Per Recipe: 165.00 Serving Size: 0.50 Cup

Amount Per Serving	
Calories	69.04
Fat	1.00g
SaturatedFat	0.00g
Trans Fat	0.00g
Cholesterol	0.00mg
Sodium	18.45mg
Carbohydrates	16.58g

Fiber		2.00g	
Sugar		3.00g	
Protein		2.00g	
Vitamin A	0.00IU	Vitamin C	0.00mg
Calcium	0.00mg	Iron	0.00mg

Jamwich Box

NO IMAGE

Servings:	1.00	Category:	Entree
Serving Size:	1.00 BOX	HACCP Process:	No Cook
Meal Type:	Lunch		

Ingredients

Description	Measurement	Prep Instructions	DistPart #
Peanut Butter and Grape Jelly Sandwich	1 Sandwich	THAW Best if thawed in refrigerator overnight.	
Mozzarella String Cheese	1 stick		
CHIP COOL RNCH REDC FAT 72-1Z DORIT	1 Package	READY_TO_EAT Use code date on bag to rotate product so the oldest product is consumed first. Use in your to go menu, place on display rack or include in catering box lunches. Contact PepsiCo Foodservice for display equipment options.	541502

Preparation Instructions

No Preparation Instructions available.

Meat 2.00 Grain 2.50 Fruit 0.00 GreenVeg 0.00 RedVeg 0.00 OtherVeg 0.00 Legumes 0.00	SLE Components Amount Per Serving		
Fruit 0.00 GreenVeg 0.00 RedVeg 0.00 OtherVeg 0.00	Meat	2.00	
GreenVeg 0.00 RedVeg 0.00 OtherVeg 0.00	Grain	2.50	
RedVeg 0.00 OtherVeg 0.00	Fruit	0.00	
OtherVeg 0.00	GreenVeg	0.00	
U	RedVeg	0.00	
Leaumes 0.00	OtherVeg	0.00	
	Legumes	0.00	

0.00

Nutrition Facts

Servings Per Recipe: 1.00 Serving Size: 1.00 BOX

eerring eize			
Amount Per	r Serving		
Calories		510.00	
Fat		27.00g	
SaturatedFa	at	6.50g	
Trans Fat		0.00g	
Cholesterol		15.00mg	
Sodium		650.00mg	
Carbohydrates		54.00g	
Fiber		6.00g	
Sugar		11.00g	
Protein		19.00g	
Vitamin A	0.00IU	Vitamin C	0.00mg
Calcium	57.00mg	Iron	8.00mg

Chicken Smacker Wrap Box



Servings:	1.00	Category:	Vegetable
Serving Size:	1.00 Each	HACCP Process:	Same Day Service
Meal Type:	Lunch		

Ingredients

Description	Measurement	Prep Instructions	DistPart #
Chicken Smackers	10 Piece	BAKE Conventional Oven for 10-12 minutes at 350degrees; Convection oven for 6-8 minutes at 350degrees. Appliances vary; adjust cook times accordingly.	
TORTILLA FLOUR 8 PRSD ULTRGR 12-12CT	1 Each	STEAM PREPARATIONAmbient: Ready to use. Refrigerated: BRING TO ROOM TEMPERATURE. Remove from case and let standin bag 4 - 6 hours at room temperature. HEATINGSTEAM CABINET: Place in steam cabinet. Stack no more than 3 dozen high. Heatto 160°F. Do not hold for more than 2 hours. GRILL: Heat grill to 400°F. Heat tortillas on each side for 10 - 15 seconds. MICROWAVE: Stack no more than 6 tortillas and heat 45 - 60 seconds on high(microwaves vary for power setting and time). STAGINGStore in steam cabinet or bun warmer until ready to use (maximum 1 hour toprevent drying).	690130
LETTUCE SHRD TACO 1/8CUT 4-5 RSS	1/4 Cup		242489
TOMATO 5X6 XL 25 MRKN	1/4 Cup	dice tomato and use 1/4 cup	206032
PICKLE SPEAR 160CT 2GAL BRICK	1 Ounce		522368
CARROTS BABY PLD 72-3Z P/L	3 Ounce		241541

Preparation Instructions

Prepare Chicken Smackers according to directions above. CCP: Heat to 165 degrees or higher.

Once cooked, place chicken into cooler and let cool to 40 degrees.

While chicken is cooking/cooling, label and date salad trays.

Place 10 smackers into tortilla shell with lettuce and tomato. Wrap shell around chicken. Place wrap into a sandwich bag.

Add 1 pack of carrots neatly to the tray.

Place into cooler for til serving time.

CCP: Hold for cold service at 40 degrees or lower.

SLE Components

Amount Per Serving	
Meat	2.00
Grain	2.75
Fruit	0.00
GreenVeg	0.00
RedVeg	0.25
OtherVeg	0.00
Legumes	0.00
Starch	0.00

Nutrition Facts

Servings Per Recipe: 1.00 Serving Size: 1.00 Each)
Amount Per Serving	
Calories	539.65
Fat	17.10g
SaturatedFat	4.03g
Trans Fat	0.00g
Cholesterol	60.00mg
Sodium	1240.25mg
Carbohydrates	71.50g
Fiber	13.90g
Sugar	15.75g
Protein	24.75g
Vitamin A 35426.01IU	Vitamin C 216.48mg
Calcium 201.74mg	Iron 4.78mg

Turkey and Cheese Sub Box

NO IMAGE

Servings:	1.00	Category:	Entree
Serving Size:	1.00 Each	HACCP Process:	No Cook
Meal Type:	Lunch		

Ingredients

Description	Measurement	Prep Instructions	DistPart #
Oven Roasted Sliced Turkey	3 Slice	Defrost product slowly and thoroughly in a refrigerator for 24 hours.	
CHEESE, AMERICAN BLENDED, YELLOW, SKIM, SLICED	1 Ounce	READY_TO_EAT	100036
Wheat Deli Buns	1 bun		78700-80020
PICKLE SPEAR 160CT 2GAL BRICK	1 Ounce		522368
LETTUCE LEAF BTTR BRGR 2-5 RSS	1/2 Cup		416593
TOMATO 5X6 XL 25 MRKN	1/8 Cup		206032
CARROT SNACK CLEANED 200-1Z RSS	1 Package		613967
BROCCOLI FLORET REG CUT 4-3 RSS	1/4 Cup		732478
RANCH LT DIP CUP 100-1Z FLAVOR FRESH	1 Each		499521

Preparation Instructions

Cut Sliced Turkey and cheese in half

Put 3 slices of turkey and 2 slices of cheese on a deli bun.

Put sub in a sandwich bag.

Put 1 pickle pear, 1 (1/4" thick) slice of tomato cut in half and 4 oz of leaf lettuce in a small fry tray.

put 1 pack of baby carrots and 1/4 cup broccoli florets in a 4oz squat. Put all of this neatly into a clear plastic salad tray. CCP: Hold at 40 degrees or less for service.

SLE Components

Amount Per Serving	
Meat	2.00
Grain	2.00
Fruit	0.00
GreenVeg	0.25
RedVeg	0.00
OtherVeg	0.00
Legumes	0.00
Starch	0.00

Nutrition Facts

Servings Per Recipe: 1.00 Serving Size: 1.00 Each			
Amount Per	r Serving		
Calories		456.71	
Fat		15.40g	
SaturatedFa	at	4.26g	
Trans Fat		0.00g	
Cholesterol		42.50mg	
Sodium 982.05mg			
Carbohydrates 51.08g			
Fiber 8.50g			
Sugar 12.4		12.48g	
Protein		27.64g	
Vitamin A	331.98IU	Vitamin C	22.83mg
Calcium	60.01mg	Iron	11.92mg

Ham & Cheese Sub

NO IMAGE

Servings:	1.00	Category:	Entree
Serving Size:	1.00 Sub	HACCP Process:	No Cook
Meal Type:	Lunch		

Ingredients

Description	Measurement	Prep Instructions	DistPart #
CHEESE, AMERICAN BLENDED, YELLOW, SKIM, SLICED	1 Ounce	1 oz = 2 slice	100036
Wheat Deli Buns	1 bun		78700-80020
HAM SLCD NAT CHC 6-2 HRML	4 Slice		645340

Preparation Instructions

Take all bottoms of buns and put on pan. Add 2 slices of cheese (cut in half) to all of the bottom buns.

When done with each pan, put in cooler. Only keep one pan out at a time.

Place 4 slices of ham on each sub and place the top bun on the sub.

Wrap with plastic wrap or put in appropriate container.

CCP: Hold for cold service at 40 degrees or lower.

SLE Components

Amount Per Serving	
Meat	2.00
Grain	2.00
Fruit	0.00
GreenVeg	0.00
RedVeg	0.00
OtherVeg	0.00
Legumes	0.00

0.00

Nutrition Facts

Servings Per Recipe: 1.00 Serving Size: 1.00 Sub

Amount Pe	r Serving		
Calories		360.00	
Fat		8.50g	
SaturatedFa	at	4.00g	
Trans Fat		0.00g	
Cholesterol		45.00mg	
Sodium 720.30mg			
Carbohydra	ntes	41.00g	
Fiber		6.00g	
Sugar		8.00g	
Protein		28.00g	
Vitamin A	0.00IU	Vitamin C	0.00mg
Calcium	30.00mg	Iron	10.36mg

Chef Salad Box - Ham

NO IMAGE

Servings:	1.00	Category:	Entree
Serving Size:	1.00 Each	HACCP Process:	No Cook
Meal Type:	Lunch		

Ingredients

Description	Measurement	Prep Instructions	DistPart #
LETTUCE BLND ICEBERG/ROMN 4-5 RSS	16 Ounce		600504
TOMATO GRAPE SWT 10 MRKN	1/2 Cup		129631
CUCUMBER SELECT 4-6CT MRKN	1/4 Cup	Dice	361510
BROCCOLI FLORET REG CUT 4-3 RSS	1/4 Cup		732478
Shredded Cheddar	1 Ounce		
HAM DCD W/A 1/4 3-4 GFS	1 1/2 Ounce		199834
CROUTON CHS GARL WGRAIN 2505Z	2 Package		661022

Preparation Instructions

Wash all produce.

Put lettuce in the clear plastic salad container.

Add tomatoes, broccoli, cucumber, and cheese (one in each corner). Put the diced ham on top in the center.

Serve with 2 packs of croutons.

****NOTE: HS need an additional grain, milk, or 1/2 cup fruit for a reimbursable meal.***

SLE Components Amount Per Serving	
Meat	2.13
Grain	0.00

0.00
0.25
0.00
0.00
0.00
0.00

Servings Per Recipe: 1.00 Serving Size: 1.00 Each

348.15
12.20g
4.30g
0.00g
42.50mg
989.50mg
36.50g
11.73g
5.25g
21.73g
Vitamin C 33.22mg
Iron 4.31mg

Chef Salad Box - Turkey

NO IMAGE

Servings:	1.00	Category:	Entree
Serving Size:	1.00 Each	HACCP Process:	No Cook
Meal Type:	Lunch		

Ingredients

Description	Measurement	Prep Instructions	DistPart #
LETTUCE BLND ICEBERG/ROMN 4-5 RSS	16 Ounce		600504
TOMATO GRAPE SWT 10 MRKN	1/2 Cup		129631
CUCUMBER SELECT 4-6CT MRKN	1/4 Cup	Dice	361510
BROCCOLI FLORET REG CUT 4-3 RSS	1/4 Cup		732478
Shredded Cheddar	1 Ounce		
CROUTON CHS GARL WGRAIN 2505Z	2 Package		661022
Oven Roasted Sliced Turkey	3 Slice	Defrost product slowly and thoroughly in a refrigerator for 24 hours.	

Preparation Instructions

Wash all produce.

Put lettuce in the clear plastic salad container.

Add tomatoes, broccoli, cucumber, and cheese (one in each corner).

Dice turkey. Put the diced turkey on top in the center.

Serve with 2 packs of croutons.

****NOTE: HS need an additional grain, milk, or 1/2 cup fruit for a reimbursable meal.***

SLE Components Amount Per Serving

5	
Meat	2.00
Grain	0.00
Fruit	0.00
GreenVeg	0.25
RedVeg	0.00
OtherVeg	0.00
Legumes	0.00
Starch	0.00

Nutrition Facts

Servings Per Recipe: 1.00 Serving Size: 1.00 Each

Amount Per Serving				
Calories		350.65		
Fat		12.58g		
SaturatedF	at	4.30g		
Trans Fat		0.00g		
Cholestero	l	42.50mg		
Sodium		672.00mg		
Carbohydra	ates	36.50g		
Fiber		11.73g		
Sugar		5.25g		
Protein		21.98g		
Vitamin A	900.41IU	Vitamin C	32.32mg	
Calcium	196.42mg	Iron	5.04mg	

Chef Salad Box - Ceasar

NO IMAGE

Servings:	1.00	Category:	Entree
Serving Size:	1.00 Each	HACCP Process:	No Cook
Meal Type:	Lunch		

Ingredients

Description	Measurement	Prep Instructions	DistPart #
LETTUCE BLND ICEBERG/ROMN 4-5 RSS	16 Ounce		600504
CROUTON CHS GARL WGRAIN 2505Z	2 Package		661022
Chicken, diced, cooked, frozen	2 Ounce		100101
CHEESE PARM PKT 200-3.5GM GFS	1 Each		254959
SPICE BLND ORIG 3-21Z MDASH	1/2 Teaspoon		265103

Preparation Instructions

Wash all produce.

Put lettuce in the clear plastic salad container.

Thaw diced chicken and toss 1 oz. diced chicken with 0.5 tsp. Mrs. Dash to coat.

Add seasoned chicken to the top of the lettuce.

Serve with 2 pkgs croutons and 1 pkg parm. cheese.

CCP: Hold for cold service at 40 degrees or lower.

****NOTE: HS this is not for a reimbursable meal.***

SLE Components

Amount Per Serving	
Meat	2.00
Grain	0.00
Fruit	0.00

GreenVeg	4.00
RedVeg	0.00
OtherVeg	4.00
Legumes	0.00
Starch	0.00

Servings Per Recipe: 1.00 Serving Size: 1.00 Each

Amount Per	^r Serving		
Calories		267.00	
Fat		7.00g	
SaturatedFa	at	1.00g	
Trans Fat		0.00g	
Cholesterol		47.00mg	
Sodium		421.00mg	
Carbohydra	ites	30.00g	
Fiber		10.00g	
Sugar		2.00g	
Protein		17.00g	
Vitamin A	0.00IU	Vitamin C	0.00mg
Calcium	200.00mg	Iron	3.60mg

Chef Salad Box - Smackers

NO IMAGE

Servings:	1.00	Category:	Entree
Serving Size:	1.00 Each	HACCP Process:	No Cook
Meal Type:	Lunch		

Ingredients

Description	Measurement	Prep Instructions	DistPart #
LETTUCE BLND ICEBERG/ROMN 4-5 RSS	16 Ounce		600504
TOMATO GRAPE SWT 10 MRKN	1/2 Cup		129631
CUCUMBER SELECT 4-6CT MRKN	1/4 Cup	Dice	361510
BROCCOLI FLORET REG CUT 4-3 RSS	1/4 Cup		732478
Shredded Cheddar	1 Ounce		
Chicken Smackers	10 Piece	BAKE Conventional Oven for 10-12 minutes at 350degrees; Convection oven for 6-8 minutes at 350degrees. Appliances vary; adjust cook times accordingly.	
CROUTON CHS GARL WGRAIN 2505Z	1 Package		661022

Preparation Instructions

Wash all produce.

Cook Chicken according to the directions above.

Put lettuce in the clear plastic salad container.

Add tomatoes, broccoli, cucumber, and cheese (one in each corner). Put the smackers on top in the center.

Serve with 2 packs of croutons.

CCP: Hold at 40 degrees or lower for service.

****NOTE: This is a reimbursable meal at all grade levels.***

SLE Components

Amount Per Serving	
Meat	3.00
Grain	1.00
Fruit	0.00
GreenVeg	0.25
RedVeg	0.00
OtherVeg	0.00
Legumes	0.00
Starch	0.00

Nutrition Facts

Servings Per Recipe: 1.00 Serving Size: 1.00 Each		
Amount Per Serving		
Calories	514.65	
Fat	21.33g	
SaturatedFat	6.55g	
Trans Fat	0.00g	
Cholesterol	80.00mg	
Sodium	957.00mg	
Carbohydrates	49.50g	
Fiber	13.73g	
Sugar	4.25g	
Protein	29.48g	
Vitamin A 1068.41IU	Vitamin C	33.32mg
Calcium 213.42mg	Iron	5.68mg

Juice Variety

NO IMAGE

Servings:	2.00	Category:	Fruit
Serving Size:	0.50 Cup	HACCP Process:	No Cook
Meal Type:	Breakfast		

Ingredients

Description	Measurement	Prep Instructions	DistPart #
100% Apple Juice	4 Ounce		
100% Orange Juice	4 Ounce		

Preparation Instructions

No Preparation Instructions available.

SLE Components

Meat 0.00 Grain 0.00 Fruit 0.50 GreenVeg 0.00 RedVeg 0.00 OtherVeg 0.00 Legumes 0.00 Starch 0.00	Amount Per Serving	
Fruit 0.50 GreenVeg 0.00 RedVeg 0.00 OtherVeg 0.00 Legumes 0.00	Meat	0.00
GreenVeg 0.00 RedVeg 0.00 OtherVeg 0.00 Legumes 0.00	Grain	0.00
RedVeg 0.00 OtherVeg 0.00 Legumes 0.00	Fruit	0.50
OtherVeg 0.00 Legumes 0.00	GreenVeg	0.00
Legumes 0.00	RedVeg	0.00
	OtherVeg	0.00
Starch 0.00	Legumes	0.00
	Starch	0.00

	: 0.50 Cup		
Amount Per	Serving		
Calories		55.00	
Fat		0.00g	
SaturatedFa	ıt	0.00g	
Frans Fat		0.00g	
Cholesterol		0.00mg	
Sodium		10.00mg	
Carbohydra	tes	13.50g	
Fiber		0.00g	
Sugar		12.00g	
Protein		0.50g	
Vitamin A	0.00IU	Vitamin C	30.00mg

Calcium	5.00mg	Iron	1.00mg

Stuffed Crust Pizza

NO IMAGE

Servings:	3.00	Category:	Entree
Serving Size:	1.00 Slice	HACCP Process:	Same Day Service
Meal Type:	Lunch		

Ingredients

Description	Measurement	Prep Instructions	DistPart #
PIZZA SAUS WDG WGRAIN STFD 72CT MAX	1 Each		134686
PIZZA CHS WGRAIN STFD 72-4.84Z MAX	1 Each		261680
PIZZA PEPP WDG WGRAIN STFD 72-4.87Z	1 Each		259910

Preparation Instructions

THE MAX STUFFED CRUST PIZZA FITS 14 TO A BAKING PAN OR CAN BE DISPLAYED AS A 16" PIZZA PIE AND FIT 12 TO A PAN.

CONVECTION OVEN: BAKE AT 375 DEGREES F FOR 9 TO 11 MINUTES OR UNTIL INTERNAL TEMPERATURE REACHES A MINIMUM OF 165 DEGREES F.

CONVENTIONAL OVEN: BAKE AT 400 DEGREES F FOR 14 TO 17 MINUTES OR UNTIL INTERNAL TEMPERATURE REACHES A MINIMUM OF 165 DEGREES F.

CCP: Heat to 165 degrees or higher

CCP: Hold for service at 140 degrees or higher

SLE Components

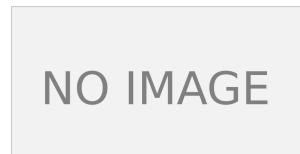
Amount Per Serving	
Meat	2.00
Grain	2.00
Fruit	0.00
GreenVeg	0.00
RedVeg	0.13

0.00
0.00
0.00

Servings Per Recipe: 3.00 Serving Size: 1.00 Slice

Amount Per Serving				
Calories		340.00		
Fat		14.33g		
SaturatedFa	at	4.50g		
Trans Fat		0.00g		
Cholestero	l	18.33mg		
Sodium		810.00mg		
Carbohydrates		36.00g		
Fiber		3.00g		
Sugar		3.67g		
Protein		15.33g		
Vitamin A	0.00IU	Vitamin C	0.00mg	
Calcium	260.00mg	Iron	2.03mg	

Hamburger



Servings:	1.00	Category:	Entree
Serving Size:	1.00 Each	HACCP Process:	Same Day Service
Meal Type:	Lunch		

Ingredients

Description	Measurement	Prep Instructions	DistPart #
BEEF PTY CKD W/SOY CN 90-2.5Z GFS	1 Each	BAKE From thawed state: sleeve pack preparation, put a few small holes in top of bag. Place entire bag intact on sheet pan inpreheated convection oven at 375 degrees f for 45 minutes. Remove from oven and let stand 3 minutes before opening bag.	100650
Hamburger Buns	1 bun		

Preparation Instructions

BAKE

From thawed state: sleeve pack preparation, put a few small holes in top of bag.

Place entire bag intact on sheet pan in preheated convection oven at 375 degrees f for 45 minutes.

Remove from oven and let stand 3 minutes before opening bag.

CCP: Heat to 155 degrees or higher.

CCP: Hold at 140 degrees or higher for service.

SLE Components

Amount Per Serving			
Meat	2.00		
Grain	2.00		
Fruit	0.00		
GreenVeg	0.00		
RedVeg	0.00		
OtherVeg	0.00		

Servings Per Recipe: 1.00 Serving Size: 1.00 Each

Amount Pe	r Serving		
Calories		330.00	
Fat		15.00g	
SaturatedF	at	5.00g	
Trans Fat		1.00g	
Cholestero	I	35.00mg	
Sodium		420.00mg	
Carbohydrates		33.00g	
Fiber		4.00g	
Sugar		4.00g	
Protein		19.00g	
Vitamin A	100.00IU	Vitamin C	0.00mg
Calcium	60.00mg	Iron	11.80mg

Cheese Burger

NO IMAGE

Servings:	1.00	Category:	Entree
Serving Size:	1.00 Each	HACCP Process:	Same Day Service
Meal Type:	Lunch		

Ingredients

Description	Measurement	Prep Instructions	DistPart #
BEEF PTY CKD W/SOY CN 90-2.5Z GFS	1 Each	BAKE From thawed state: sleeve pack preparation, put a few small holes in top of bag. Place entire bag intact on sheet pan inpreheated convection oven at 375 degrees f for 45 minutes. Remove from oven and let stand 3 minutes before opening bag.	100650
Hamburger Buns	1 bun		
CHEESE, AMERICAN, YELLOW, PASTEURIZED, SLICED	1 Ounce		100018

Preparation Instructions

BAKE

From thawed state: sleeve pack preparation, put a few small holes in top of bag.

Place entire bag intact on sheet pan in preheated convection oven at 375 degrees f for 45 minutes.

Remove from oven and let stand 3 minutes before opening bag.

CCP: Heat to 155 degrees or higher.

CCP: Hold at 140 degrees or higher for service.

SLE Components Amount Per Serving		
Meat	3.00	
Grain	2.00	

0.00
0.00
0.00
0.00
0.00
0.00

Servings Per Recipe: 1.00 Serving Size: 1.00 Each

Amount Per Serving			
Calories		440.00	
Fat		24.00g	
SaturatedFa	at	10.00g	
Trans Fat		1.00g	
Cholesterol		60.00mg	
Sodium		690.00mg	
Carbohydrates		35.00g	
Fiber		4.00g	
Sugar		5.00g	
Protein		24.00g	
Vitamin A	100.00IU	Vitamin C	0.00mg
Calcium	60.00mg	Iron	11.80mg

F- Fruit Variety

NO IMAGE

Servings:	13.22	Category:	Fruit
Serving Size:	0.50 Cup	HACCP Process:	No Cook
Meal Type:	Lunch		

Ingredients

Description	Measurement	Prep Instructions	DistPart #
GRAPES RED LUNCH BUNCH 21AVG MRKN	1 Cup		280895
APPLE DELICIOUS RED 163CT MRKN	1 Each		540005
PEACH DCD IN JCE 6-10 GFS	1 Cup		610372
Sliced Peaches 6-10	1 Сир		100219
APPLE FRSH SLCD 100-2Z P/L	1 Package		473171
ORANGES NAVEL/VALENCIA FCY 138CT MRKN	1 Cup		198021
ORANGES MAND WHL L/S 6-10 GFS	1 Cup		117897
BANANA TURNING 40 P/L	1 Each		200999
Sliced Pears 6-10	1 Cup		100224
Wild Blueberries fzn	1 Cup		100243
Strawberries, diced, Cups, frozen	1 Cup		100256
Peaches, diced, cups, Frozen	1 Cup		100241
APPLESAUCE UNSWT 6-10 GFS	1 Cup		271497
RAISIN SELECT 1.5Z BOXES 24-6CT P/L	1 Each		544426
Apples, Gala	1 Each		14J93

Description	Measurement	Prep Instructions	DistPart #
Grapes	1		14P36
Pear, fresh	1		14P12
Oranges, whole	1 Each		16W62

Preparation Instructions

No Preparation Instructions available.

SLE Components

Amount Per Serving				
Meat	0.00			
Grain	0.00			
Fruit	0.58			
GreenVeg	0.00			
RedVeg	0.00			
OtherVeg	0.00			
Legumes	0.00			
Starch	0.00			

Nutrition Facts Servings Per Recipe: 13.22 Serving Size: 0.50 Cup				
Amount Pe	r Serving			
Calories		122.92		
Fat		0.08g		
SaturatedFa	at	0.02g		
Trans Fat		0.00g		
Cholestero		0.00mg		
Sodium		7.31mg		
Carbohydra	ates	30.02g		
Fiber		2.90g		
Sugar		22.24g		
Protein		0.97g		
Vitamin A	148.72IU	Vitamin C	12.88mg	
Calcium	12.49mg	Iron	0.78mg	

Taco Walking HS

NO IMAGE

Servings:	50.00	Category:	Entree
Serving Size:	1.00 Serving	HACCP Process:	Same Day Service
Meal Type:	Lunch		

Ingredients

Description	Measurement	Prep Instructions	DistPart #
CHIP TORTL RND R/F 64- 1.45Z TOSTIT	1 Each	READY_TO_EAT Use code date on bag to rotate product so the oldest product is consumed first. Place on display rack or include in catering box lunches. Contact PepsiCo Foodservice for display equipment options. UNSPECIFIED	662512
Pork Taco Filling	6 1/4 Pound	STEAM Place sealed bag in a steamer or in boiling water. Heat Approximately 45 minutes or until product reaches 155 degrees.	
Shredded Cheddar	3 1/8 Pound		
Salsa, Low-Sodium, Canned	3 1/2 Pound	READY_TO_EAT	100330
LETTUCE SHRD TACO 1/8CUT 4-5 RSS	3 Quart		242489

Preparation Instructions

Directions:

WASH HANDS.

1. Follow above instructions for preparing taco filling

CCP: FINAL INTERNAL COOKING TEMPERATURE MUST REACH A MINIMUM OF 155°F, HELD FOR 15 SECONDS.

2. Crush individual bags of chips and open.

3. Add 3.17 oz of meat mixture, 1 oz of shredded cheese, 1/4 cup of shredded lettuce and 1/8 cup salsa to each bag

of chips.

4. Serve.

Child Nutrition: 1 Each provides=

2.25 oz meat/meat alternate, 1.25 oz eq grains, 1/8 cup "other" vegetable, and 1/8 cup red/orange vegetable OR

2.25 oz meat/meat alternate, 1.25 oz eq grains, and 1/4 cup additional vegetables

SLE Components Amount Per Serving			
Meat	2.26		
Grain	2.00		
Fruit	0.00		
GreenVeg	0.00		
RedVeg	0.15		
OtherVeg	0.00		
Legumes	0.00		
Starch	0.00		
-			

Nutrition Facts Servings Per Recipe: 50.00 Serving Size: 1.00 Serving				
Amount Pe	r Serving			
Calories		198.61		
Fat		9.30g		
SaturatedFa	at	4.66g		
Trans Fat		0.00g		
Cholesterol		40.85mg		
Sodium		392.87mg		
Carbohydra	ites	7.21g		
Fiber		2.12g		
Sugar		2.30g		
Protein		17.15g		
Vitamin A	421.45IU	Vitamin C	3.15mg	
Calcium	44.66mg	Iron	1.13mg	